

Evolving Synchrophasor Data Network Architectures to Support Wide-Area Control & Protection

Dexin Wang and James P. Ogle

Electrical Engineer

Team: Jeff Taft, Renke Huang, Arturo Bretas, Poorva Sharma, Orestis Vasios



PNNL is operated by Battelle for the U.S. Department of Energy





1. Assess the state of PMU networking

- Review the existing NASPInet documents from 2007-2009
- Analyze SGIG PMU projects with NASPInet implementations and other implementations
- Identify lessons learned or learnable

2. Create a new guidance document (NASPInet 2.0)

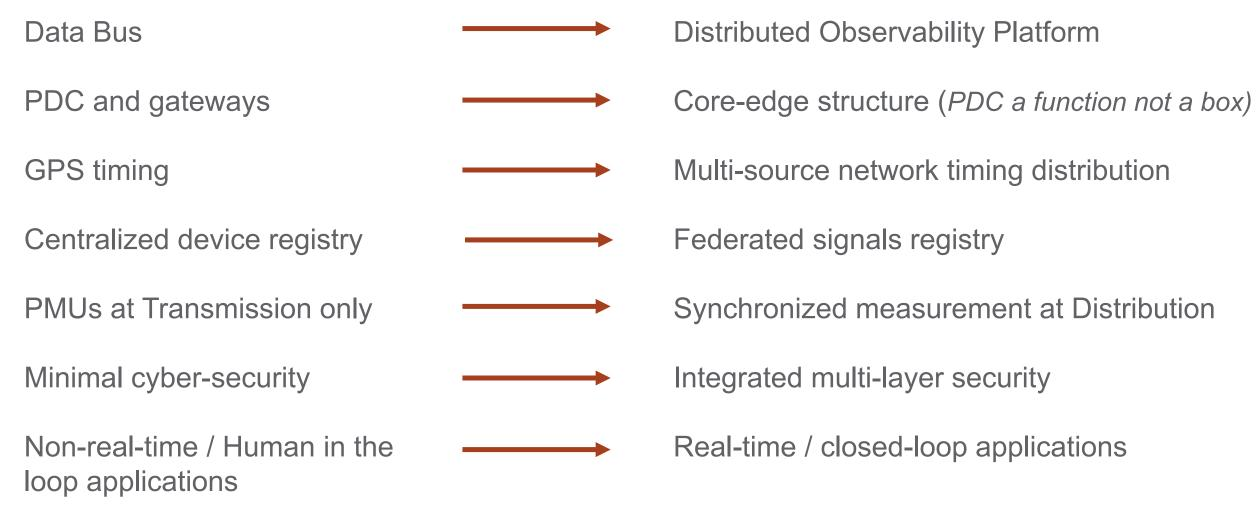
- Apply lessons from industry experience
- Apply modern architecture principles & concepts
- Improve flexibility, resilience, cybersecurity
- Address for new technologies and emerging trends
- 3. Validate architecture guidance
 - Detailed reviews with industry experts
 - Architectural comparison studies



2



NASPInet 2.0 Architecture Guidance Paradigm Changes and Impacts



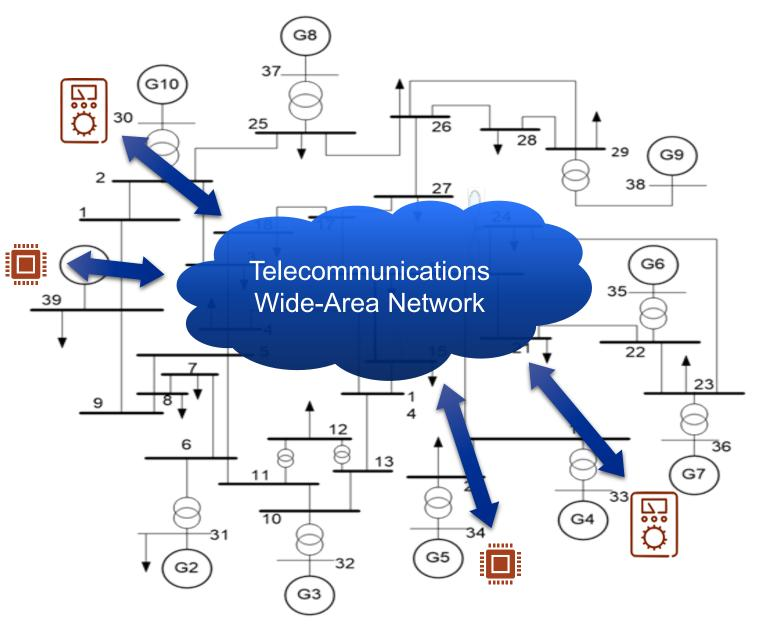
NASPInet

NASPInet 2.0



Architectural Validation Studies Model Driven Co-Simulation Analysis

- Cyber-Physical Systems Models
 - Power system dynamics
 - PMUs, controllers, etc.
 - Telecommunications
- HELICS
 - Data exchange
 - Synchronization



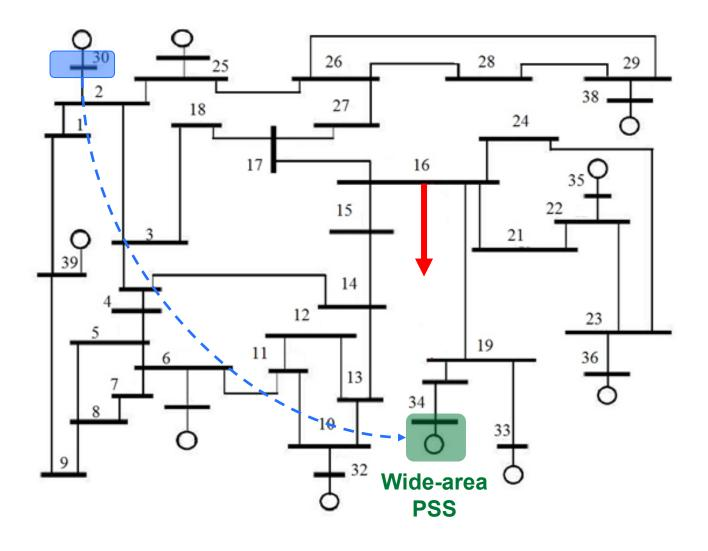


Hierarchical Engine for Large-scale Infrastructure Co-Simulation

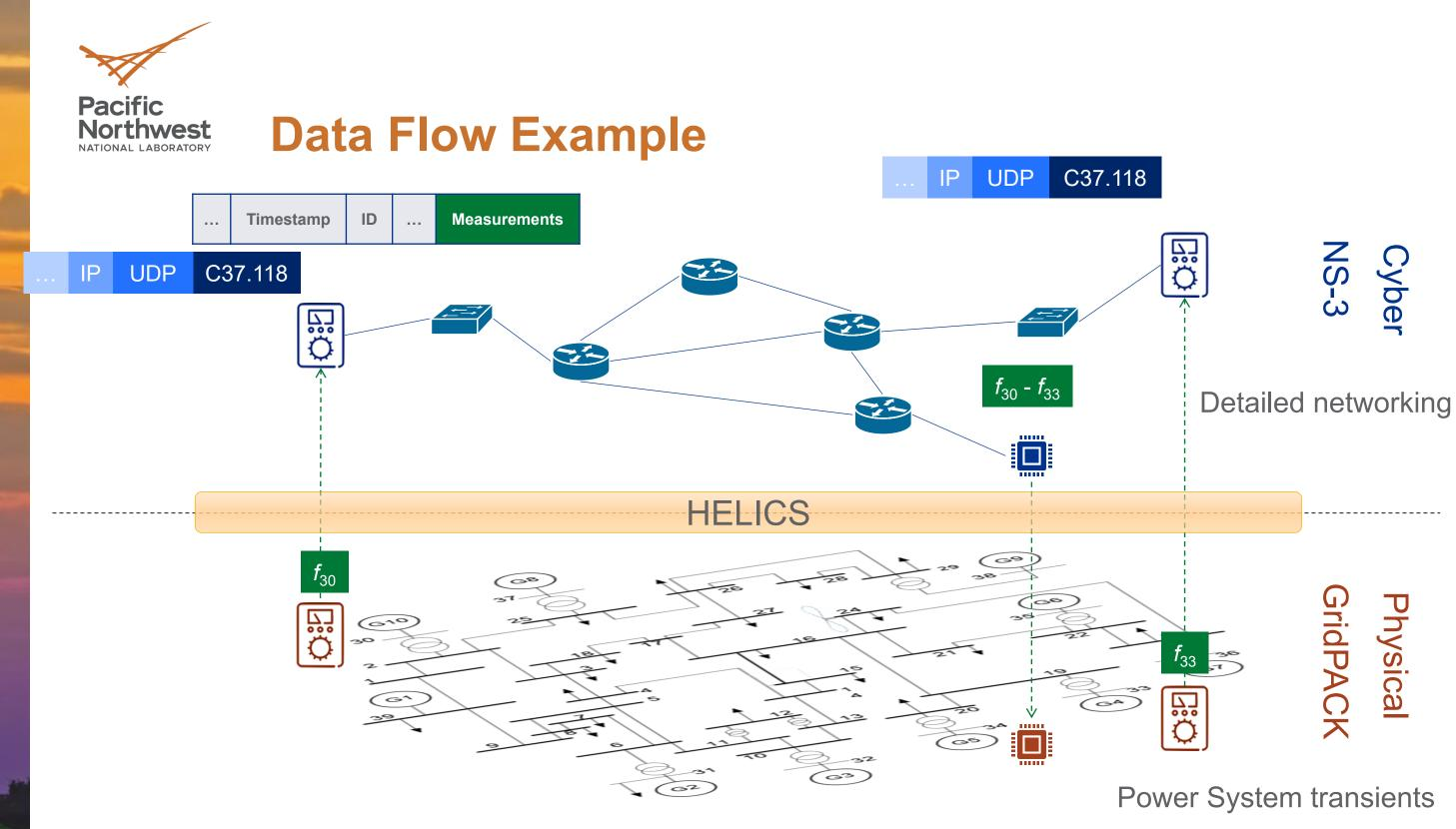


Wide-Area Control Use Case

- IEEE 39-bus system
 - Wide-area PSS control at Bus 34
 - PMUs at Buses 30 and 34
- Fault at Bus 16 at t = 1s
- Study the impact of communication delays on system reliability

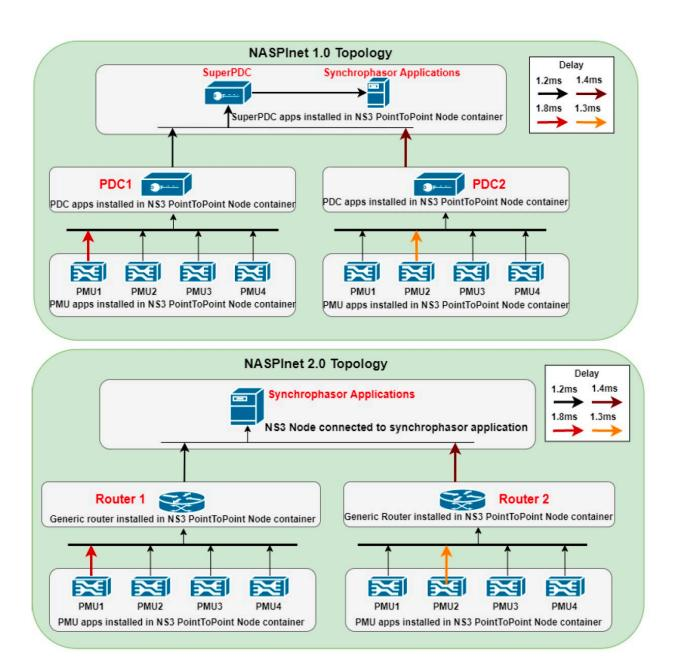


5

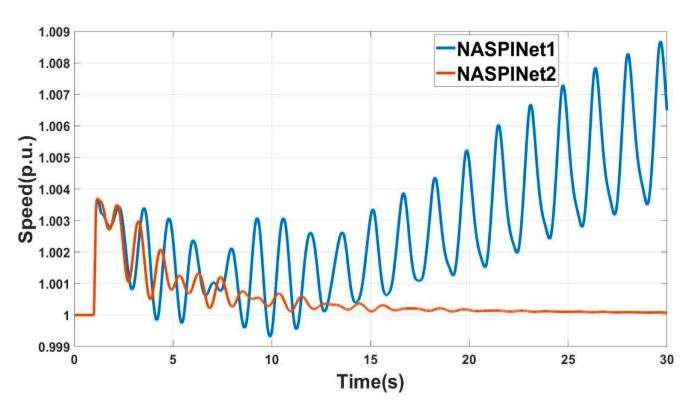




Performance Assessment



Performance of wide-area PSS with NASPInet 1.0 and 2.0



7



Wide-Area Protection Use Case

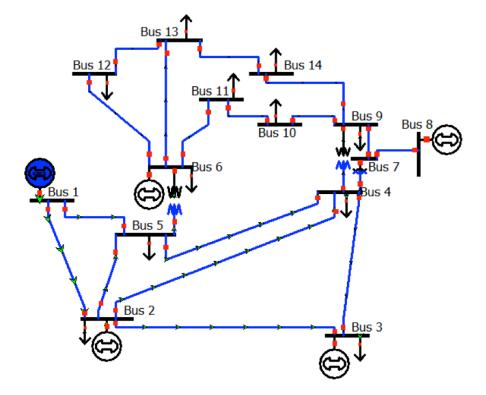
- Traditional protection schemes
 - Under-frequency load shedding (UFLS)
- · Wide-area measurements can help protect the grid

Test System

- IEEE 14-bus system
- UFLS settings

Threshold (Hz)	Time delay (cycles)*	Amount or percentage
59.5	14	10%
59.1	14	10%
58.7	14	10%

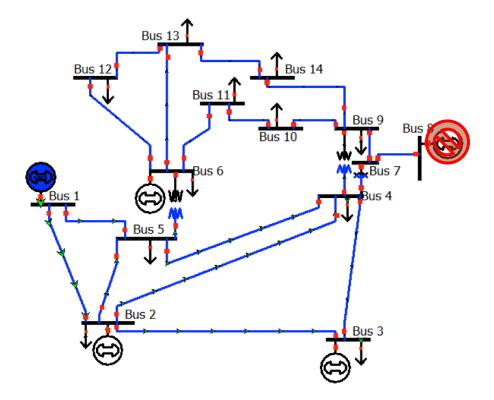
* Considering time needed to implement/actuate the decision





Case 1 - Under Frequency Load Shedding (UFLS)

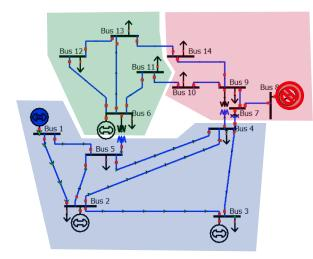
- Initial Event: loss of a generator
 - Generator ID: generator at Bus 8
- Frequency drops below the threshold(s)
- UFLS happens
- Frequency rises back above the threshold
- Successful event
- Cost: unserved load





Case I: System Frequency and Load Shedding

- UFLS triggered
- System remained stable
- Large amount of unserved load





Buses 2, 3, 4, 5



Buses 9, 10, 14

5	Time (s)	10
		Bus 9 - Load Bus 10 - Load Bus 14 - Load
5		10

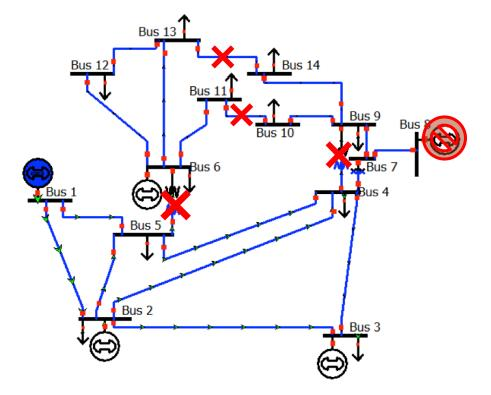
Time (s)



Case 2: Cascading Events

- Initial Event: loss of a generator
 - Generator ID: generator at bus 8
- Distance protection on tie line(s) triggered [1]
 - Tie line(s) tripped (cascading events)
 - ✓ Before UFLS happens
 - ✓ Lines 5-6, 4-9, 10-11, and 13-14 tripped
 - Loadability limit was reached
 - Portions of system gets islanded (or almost islanded)
- Outcome
 - Brownout or even blackout due to additional imbalance

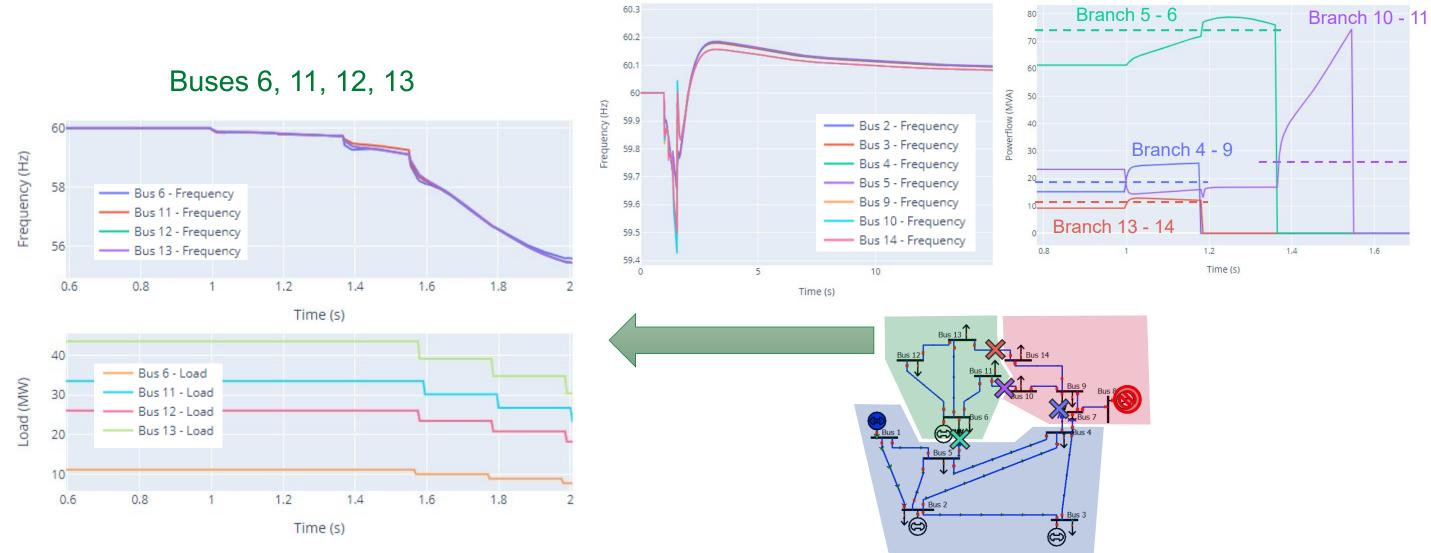






Case 2 - System Frequency and Load Shedding

• Tie lines tripped \rightarrow areas islanded \rightarrow blackout or brownout





Case 3: Intelligent Wide-Area Protection

- Monitoring generator buses and tie lines with PMUs, which allows
 - Fast detection of generation loss
 - Predicting power flow(s) rising over line rating(s)
- Action
 - Intelligently shed smaller amount of load than UFLS, or
 - Dispatch resources with fast ramping capability, e.g., inverter-based resources
- Possible outcomes
 - Shed smaller amount of load and/or at more appropriate locations earlier than UFLS
 - Preventing frequency from dropping below threshold
 - Avoiding a blackout or brownout

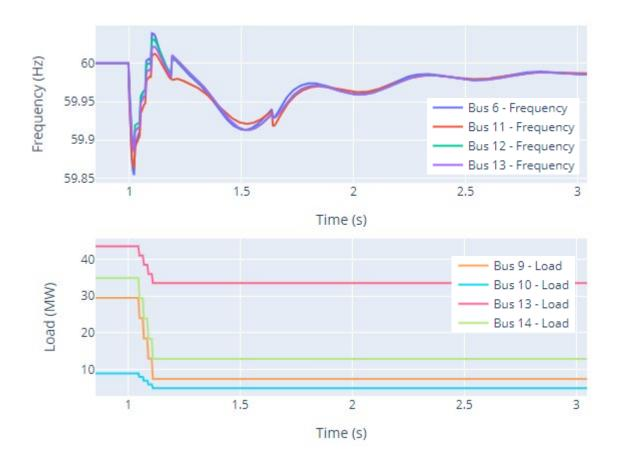


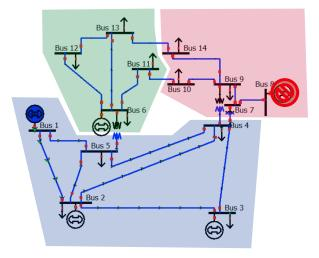




Case 3 - System Frequency and Load Shedding

- More timely and intelligent response
- System frequency recovered quickly
- Blackout avoided









Conclusions

- Wide-area PMU measurements can significantly improve system reliability and resilience
 - Better situational awareness
 - Event handling -- more proactive, instead of reactive
- Existing NASPInet architectures can pose severe challenges for emerging real-time closed-loop applications
 - PDC stacking is especially detrimental
- Great potentials, but also lots of open questions
- Planned continued work on architectural assessments and implementation strategies



Thank you

