Real-Time System Inertia Monitoring NASPI Work Group Virtual Meeting

Chris Kimmett – Reactive Technologies



Mike Cassiadoro – Total Reliability Solutions



Presentation Topics

- Revisit traditional and other methods used by grid operators and electric utilities to monitor system inertia.
- Explain how time-synchronized measurements, along with Reactive's more accurately than other techniques that are currently in use.
- Demonstrate how Real-Time System Operations personnel can use stability issues before they occur.
 - with integrating such technology into the control room environment.

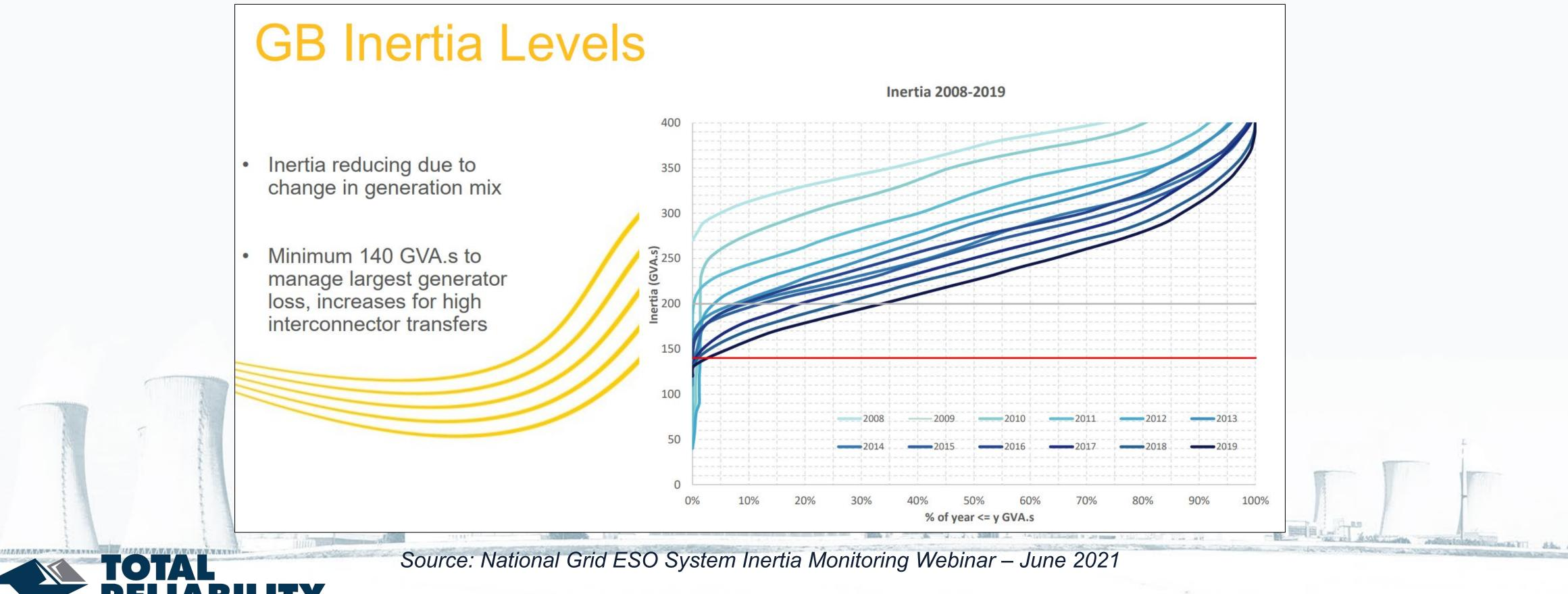


unique grid injection signal, can be used to monitor actual inertia levels Reactive's GridMetrix technology to manage risk and identify potential

Describe the operator training challenges and opportunities associated

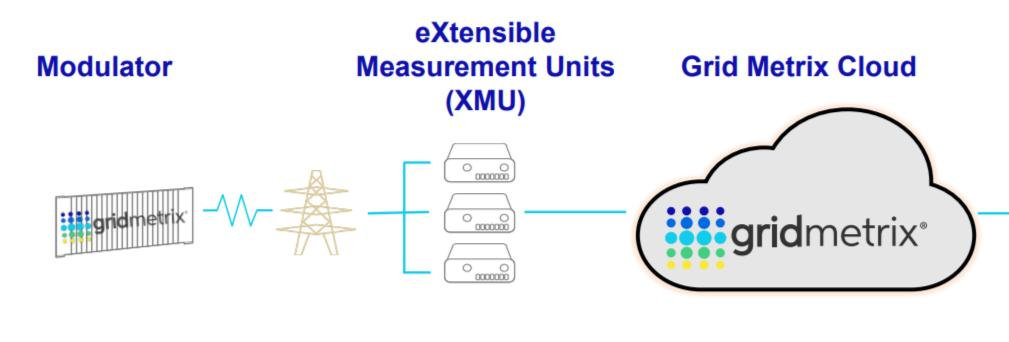
Traditional Methods for Monitoring Inertia

Until recently, grid operators and electric utilities relied on planning studies to determine the amount synchronous generation that must remain online to maintain BES reliability.



National Grid June 2021 Presentation

RTL GridMetrix Inertia Measurement



Send small signals through the Grid and extrapolate meaning gives unique insight

0

Ο

Wide area monitoring, improved measurement and visibility

Software/infrastructure as a service:

- Analytics to translate measurements into valuable datapoints • for Grid operation improvements
- Cloud platform allows for scalability and additional applications to be built from same infrastructure



Customer's control centre

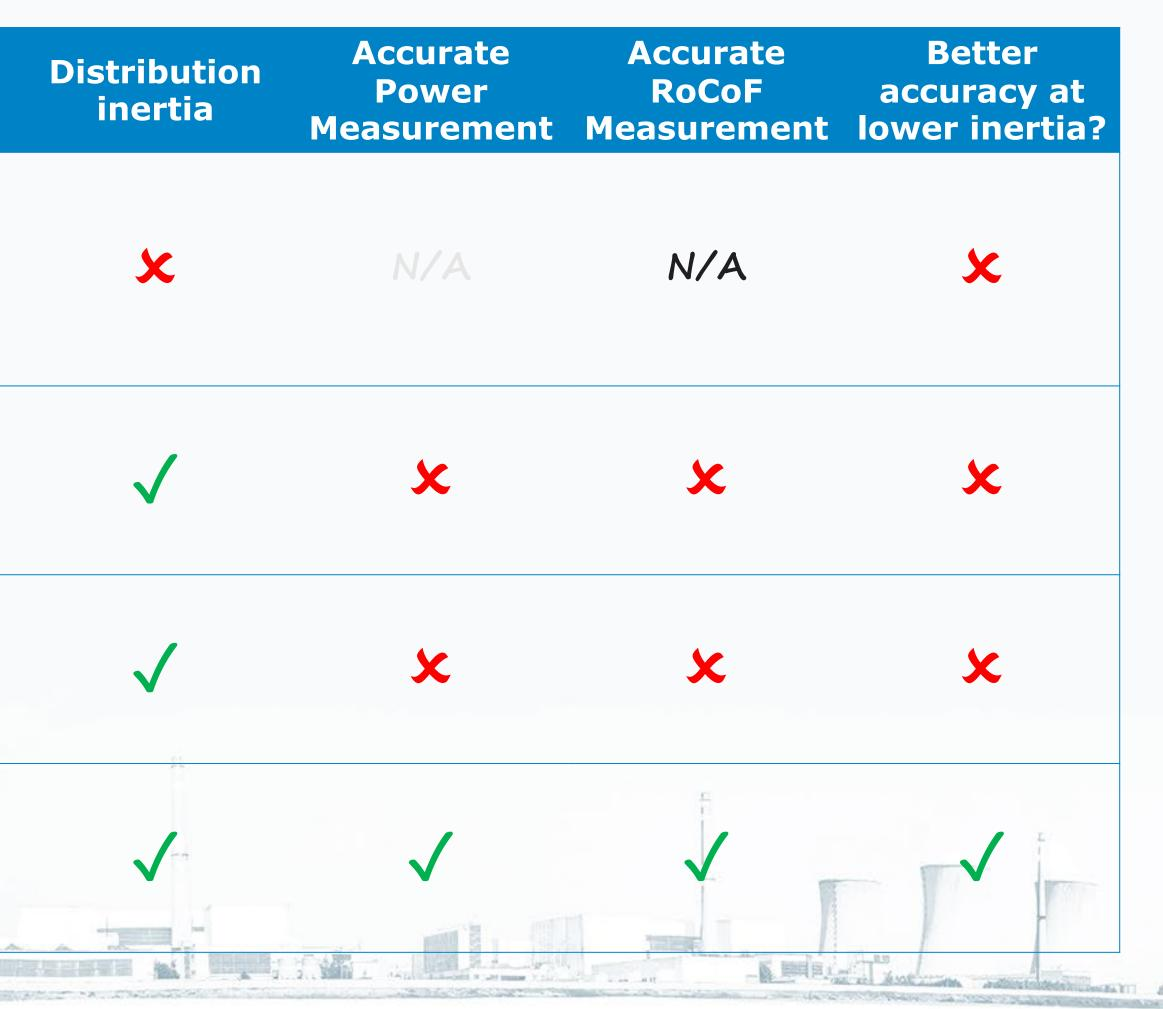


rtia Measurement



Inertia Estimation and Inertia Measurement

	Method	Continuous results	Transmission Inertia
Based on the Swing equation $E_{sys} = \frac{\Delta P f_o}{2(\frac{df_{sys}}{dt})}$	1 Sum inertia constant on monitored synchronous generators		
	2 Estimation from large frequency excursions	X	
	3 Estimation from small frequency excursions		
	4 Active power injection; real- time inertia measurement		
TOTAL RELIA S O L U T	BILITY I O N S	Total Relia	bility Solutions LLC



Gridmetrix[®] World's First Grid Stability Measurement System



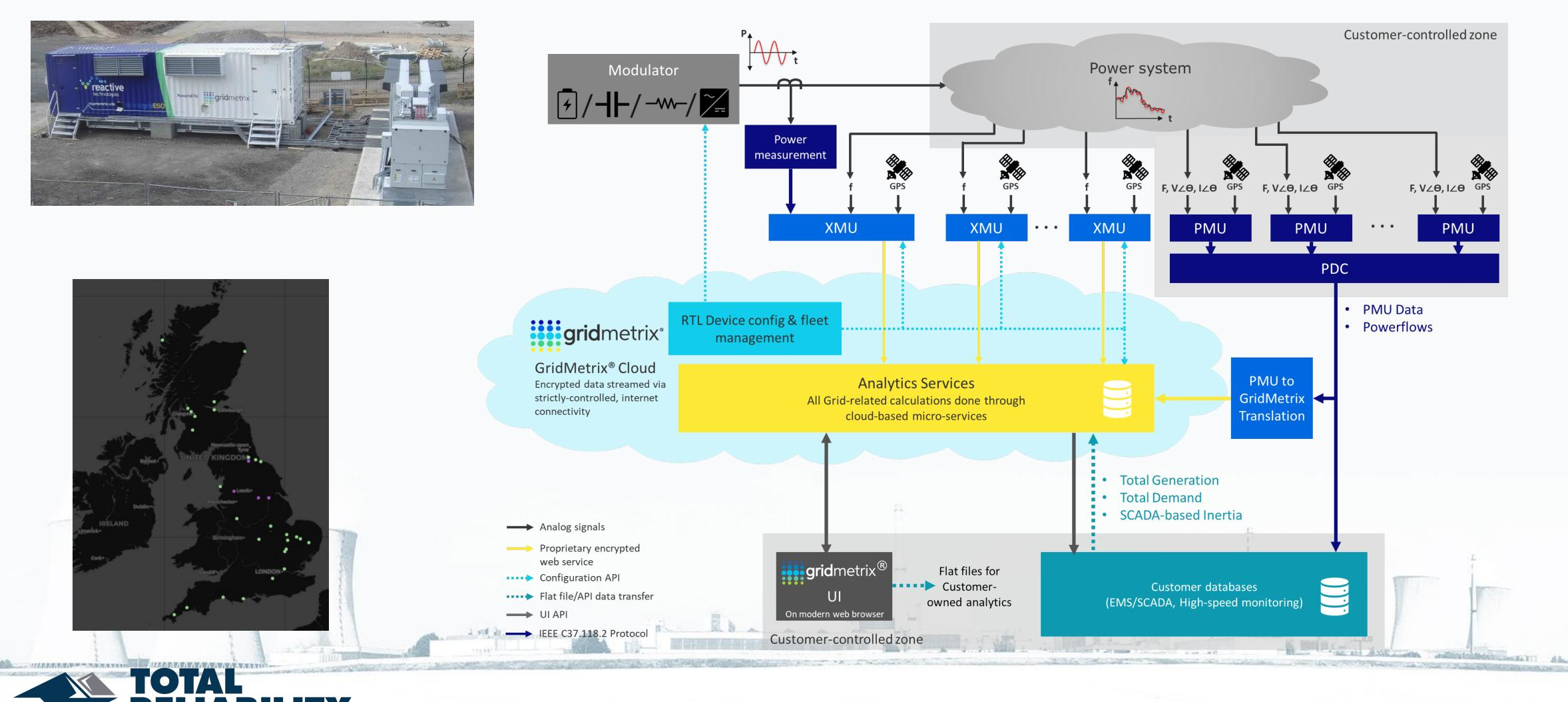
gen

technologies

in partnership with main alona glicESO

TRUST REAL DATA

Overall Reactive Architecture



Total Reliability Solutions LLC – Public Documentation

S O

UΤ

0

N S

XMUs supplement PMU measurements rather than replace them



XMU

	 'Grid edge' measurement 	•
	 Single-phase at 110/220 V 	
	 Frequency, Voltage, Voltage-angle 	
	 More data points -> more insight 	•
		•
	 Firmware can be changed remotely 	•
	 Functionality can change per application 	
	 Quicker installation for piloting 	
	 Cheaper telecommunications link 	•
	 Scalable to big-data due to cloud-computing and 	
5	infrastructure	
		•
	Lower CAPEX investment	
	 Maintenance part of the service 	
	 Good data without the hassle 	



Total Reliability Solutions LLC – Public Documentation



PMU

- Transmission-level measurement
- 3-phase at >132 kV typically
- Frequency, Voltage, Voltage-angle,
- Expensive cost for device & installation Less data points due to expensive installation Fixed functionality
- PMUs boast a lot of functionality, but
- This is dependent on its configuration, i.e.
- M class or P class depending on application
- Internal telecommunications connection
- Quicker installation for piloting
- Expensive telecommunications link
- High CAPEX costs for
- Installation
- Maintenance
- Upgrade

Inertia Measurement User Interface



Total Reliability Solutions LLC – Public Documentation

TOTA

U

Ο

S O

Operator Training Challenges

- Ensure electric industry trainers meet the knowledge requirements to providing training.
- Define the training needs of System Operations personnel based on
- have to gain the full benefit of the technology.
- Design training courses that engage learners and keep their attention throughout.
- Implement training in an iterative fashion to deepen knowledge and



assigned roles and responsibilities and expected use of the technology. • Identify the skills and knowledge that System Operations personnel must

address changes to required skills/knowledge as the technology evolves.

Meeting Underlying Knowledge Requirements

When electric industry trainers are asked to provide training on a new subject, they must perform the research necessary to become knowledgeable on the topic and capable of answering questions that the learners may have.

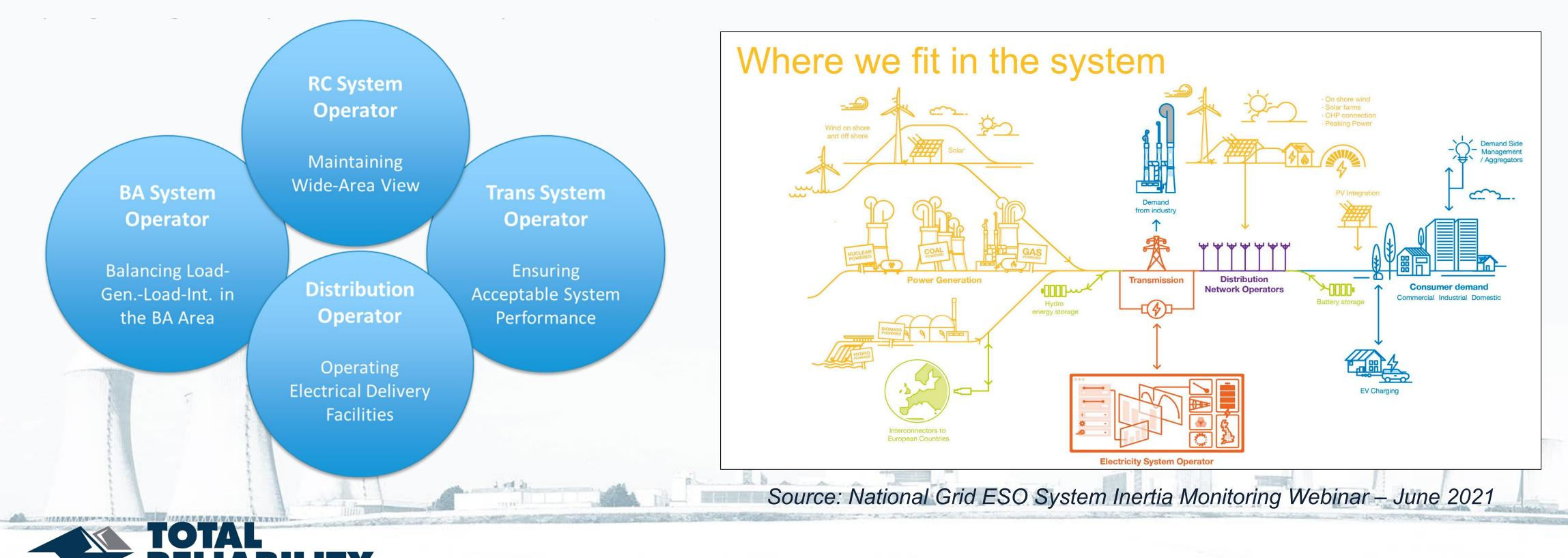






Defining Training Needs of System Ops Personnel

We must define the training needs of System Ops personnel based on their assigned roles and responsibilities and expected use of the technology.





Identifying Skills & Knowledge

Training courses should be designed to provide learners with the skills and knowledge required gain the full benefit of the new technology.

- How are critical systems/tools designed to operate?
- How are learners expected to use the functionality and attributes of the critical systems/tools?
- Which Operating Plans, Procedures and/or Processes will be in place to
- Have operational use cases been developed to define how users are system performance?



provide instruction and guidance in the use of the critical systems/tools? expected to interact with critical systems/tools and access the data and info needed to identify and address abnormal conditions or unacceptable

Designing Engaging Training Courses

How can training courses be designed to engage the learners and keep their attention throughout?

> **Simulated Scenarios** – Instruct learners to perform operational tasks with systems/tools and debrief to highlight value add.

Interactive Exercises – Allow learners to interact directly with the new systems/tools, instructor and each other (if possible).

Technical Content – Review electrical theory and fundamental concepts as needed to understand new technology.



Deliver Training in Iterative Fashion

Implement training in an iterative fashion to deepen knowledge and address changes to required skills/knowledge as the technology evolves.

System Inertia Monitoring Training Program (Example)

Use of Time-Synched Measures in Real-Time Ops Horizon – Foundational course to provide an intro to synchrophasor technology and describe the value it can provide in the control room environment.

Oscillation Detection & System Inertia Monitoring – Additional training on specific topics of interest to increase knowledge and encourage additional interaction with associated systems/tools.

System Inertia Monitoring – Emer. Ops Response – Series of additional courses delivered over a longer period to enable learners to continue building knowledge and improving skills. Each course may be based on specific operational scenarios or events where learners must act in accordance with establishing Operating Plans, Procedures and/or processes and used to highlight new functionality and attributes of associated systems/tools.



Contact Information





Total Reliability Solutions LLC – Public Documentation



Chris Kimmett

Chief Operating Officer chrisk@reactive-technologies.com +44 (0)7742 930 910