



Using wide area measurements to improve situational awareness and power system analytics in Finnish power system

A.-J. Nikkilä, M. Kuivaniemi, J. Seppänen

NASPI International Synchrophasor Symposium, Atlanta 22.3.2016



Contents

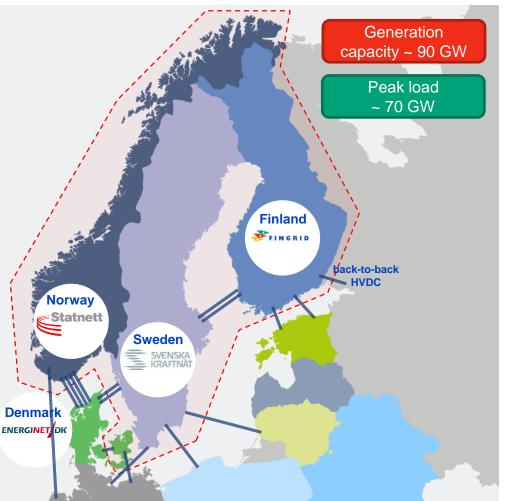
- Power system stability in Nordic power system
- WAMS architecture
- Experiences from WAMS and real-time data analytics
 - Spectrograms for visualization of power system events
 - Disturbance analysis
 - Monitoring power system state with modal analysis
- Summary



Nordic synchronous transmission system

HVDC connection

- The Nordic electricity grid is used according to jointly agreed rules
 - N-1 principle
 - operation shall return to normal in 15 minutes
- Transmission system operators have system responsibility
 - technical use of the power system
 - managing power balance
 - imbalance settlement and energy reporting
- Power exchanges
 - electricity price formation
 - market-based allocation of crossborder transmission capacity



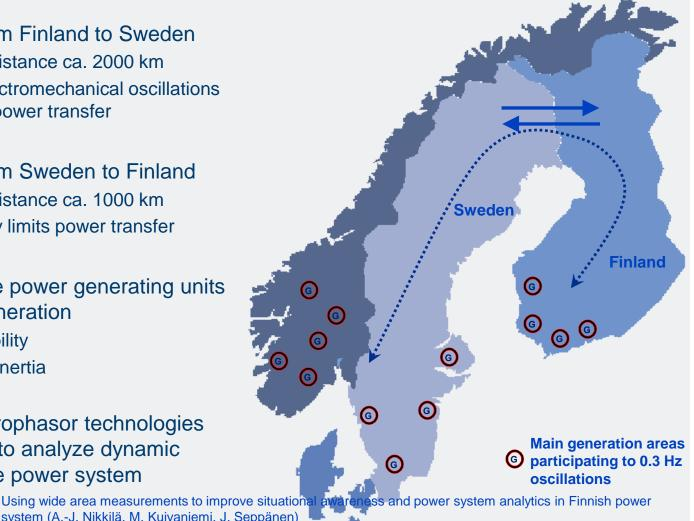
Using wide area measurements to improve situational awareness and power system analytics in Finnish power system (A.-J. Nikkilä, M. Kuivaniemi, J. Seppänen)



Stability phenomena as seen from Finland

- Power transfer from Finland to Sweden
 - Transmission distance ca. 2000 km
 - Damping of electromechanical oscillations (0,3 Hz) limits power transfer
- Power transfer from Sweden to Finland
 - Transmission distance ca. 1000 km
 - Voltage stability limits power transfer
- Integration of large power generating units and renewable generation
 - Frequency stability
 - Power system inertia
- WAMS and synchrophasor technologies provide new tools to analyze dynamic performance of the power system

system (A.-J. Nikkilä, M. Kuivaniemi, J. Seppänen)

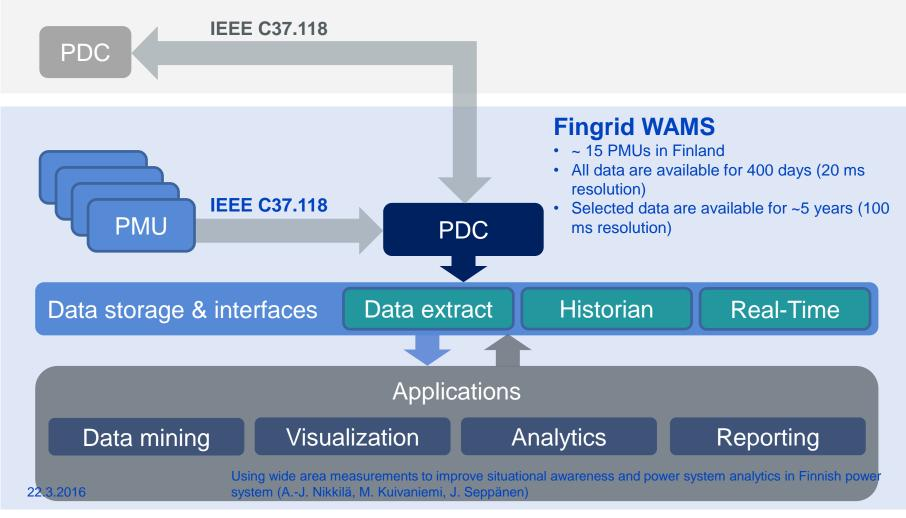


22.3.2016



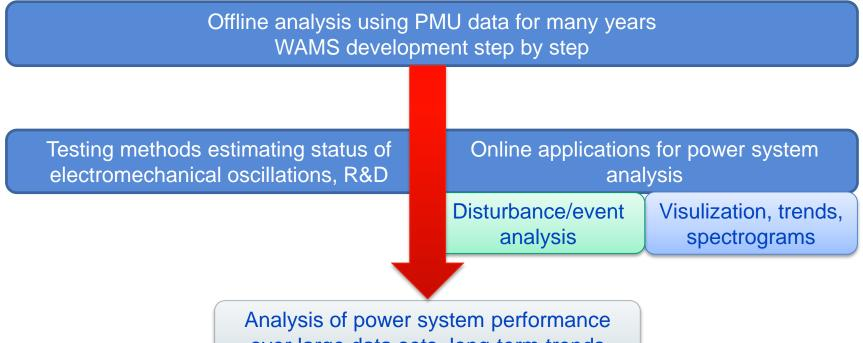
WAMS architecture and applications

Real-time data streams with other transmission system operators





Development of PMU and WAMS applications

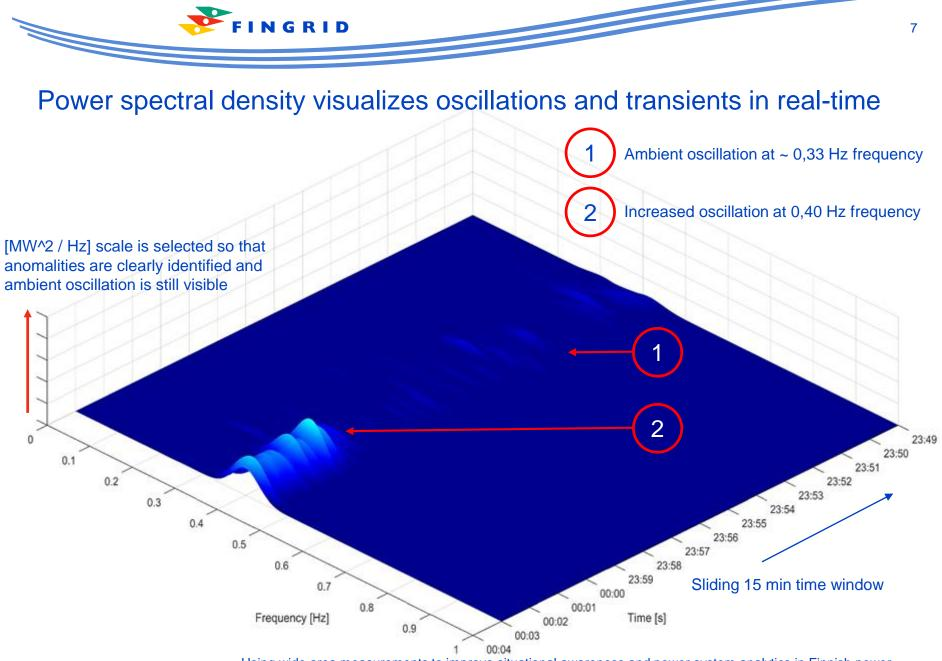


over large data sets, long-term trends

Key requirements for Fingrid

• Flexible interfaces and platform between data and analysis applications

Transparency of the analysis routines and algorithms



Using wide area measurements to improve situational awareness and power system analytics in Finnish power system (A.-J. Nikkilä, M. Kuivaniemi, J. Seppänen)

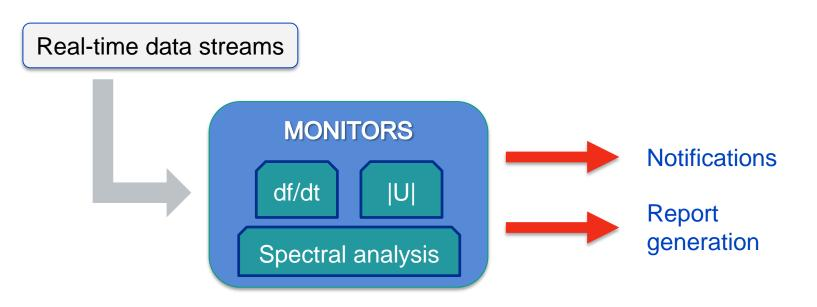


Experiences from spectrograms in the control center

- Improve knowledge on power system performance in general
 - Sufficient training for interpreting the results is important
- Helps to identify oscillations that may be difficult to see from time-domain trends
- Help to identify anomalities in power system performance in general
 - For example issues with HVDC systems
- Oscillation frequencies and amplitudes can be calculated and recorded from the spectrograms for further analysis
- Trade off between visualization experience and analysis accuracy
 - Proper selection of the signal processing parameters is important



Online detection and analysis of power system events



Main drivers for the development of the application

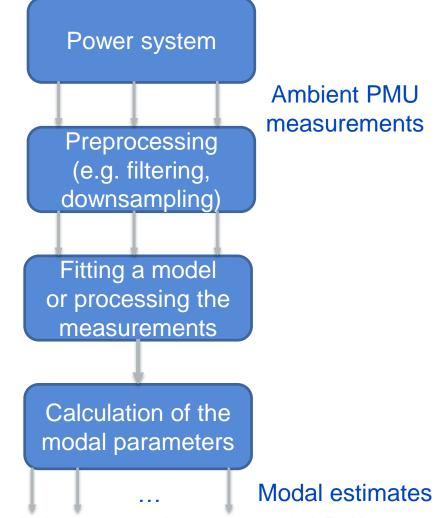
- Analysts felt that it is difficult to keep track of system events
- Acquiring measurement data and processing it into easily readable format was too difficult and laborious



 The main focus is on the monitoring of inter-area oscillations:

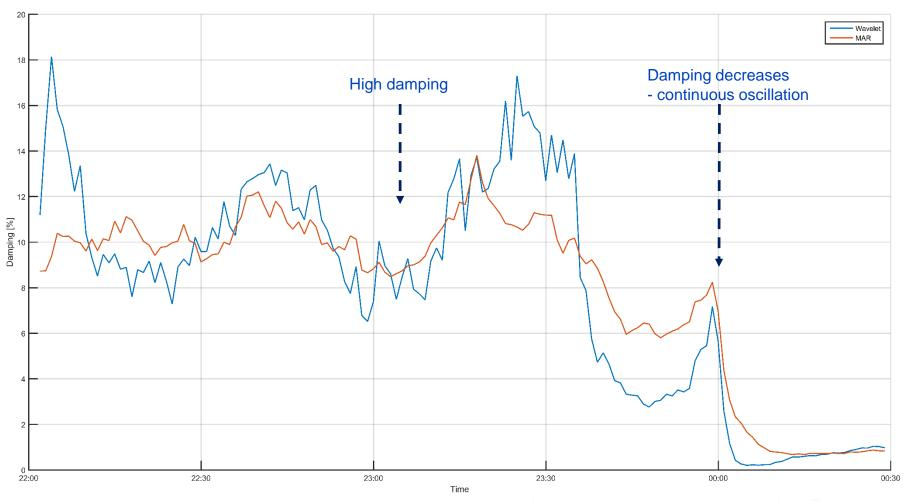
NGRID

- 0.3 Hz inter-area mode between Finland and Sweden
- Monitored quantities:
 - Frequency of the modes
 - Damping of the modes
 - Amplitude of the modes
- Used methods:
 - Wavelet (Univariate method)
 - MAR (Multivariate AutoRegressive model, multivariate method)





Example of an oscillation event on 0,3 Hz mode



22.3.2016

Using wide area measurements to improve situational awareness and power system analytics in Finnish power system (A.-J. Nikkilä, M. Kuivaniemi, J. Seppänen)



Summary

- Synchrophasor data improves situation awareness and power system analysis
 - Even small and simple reporting and visualization applications may provide benefits for both control room operators and back office specialists
- Phenomena observed by WAMS may be complex
 - Flexible and transparent analysis algorithms are important
 - Algorithms need to be tested thoroughly
 - Sufficient training for interpreting the analysis results
- Applying signal processing algorithms requires high quality synchrophasor data
 - PMU installation practices and configuration settings are important



Fingrid Delivers. Responsibly.

