

Importance of QoS in communication networks – Net Insight experience from video broadcast markets





- <u>Trust</u> The acceptance and wide use of synchrophasors requires low loss communication networks
- <u>Realtime potential</u> Expectation to use synchrophasor data for real time prevention of outages, oscillations and optimized usage
- Enable <u>Secure</u> communication and <u>GPS independence</u>

## QoS Performance Objectives for packet networks

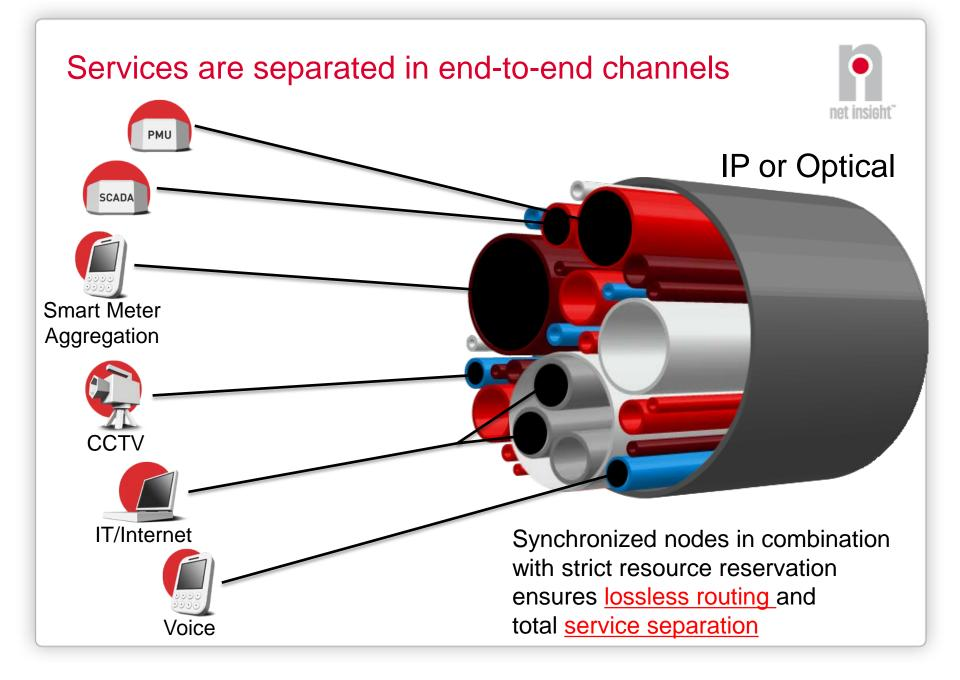


- There are a set of standards targeting Network Performance Objectives (NPO) for different service classes in packet networks
- Carrier Ethernet 2.0 and its <u>23.1 Class of Service Phase 2</u> Implementation Agreement specifies performance objectives for Carrier Ethernet networks
  - 3 Classes of Service (High, Medium, Low) High is today not good enough for IEEE1588 transport
  - 4 Performance Tiers (Metro, Regional, Continental, Global)
  - Objectives for PLR, PD, PDV for each tier
  - Using <u>Y.1731</u> for OAM fault and performance monitoring
- ITU-T Y.1541 standard\_defines QoS objectives for IP networks in terms of
  - Packet Loss Ratio (PLR)
  - Packet Delay (PD)
  - Packet Delay Variation (PDV)
  - (Packet Loss Burst (PLB) which is an important parameter, is missing)
- However, not targeting phase/frequency synchronization applications
- A new standard ITU-T G.8261.1 provides QoS objectives for synchronization
  - A very relevant but different metric compared with the usual "SLA type" spec metrics
  - Hence Operator support for this metric is not expected in the near time horizon

## Qos Requirements for Smart grid Communication



Application	Data capacity	Latency allowance	Jitter allowance.	Time sync	Reliability	Security
Smart Metering (PLC/BLP)	Low per feed/ Aggregated high	High (s)	High (>10ms)	(100 ms)	Medium	High
SCADA	Low per feed	Low (100ms)	Low	(1 ms)	High	High
PMU (synchrophasors)	Low per feed	Very low (20 ms)	Very low	(< 5 us )	Very high	Very high
Intersite rapid response (E.g.,Teleprotection)		Very low (10 ms)		(1 ms)		
WAMPAC (closed loop)	Medium	Very low	Very low	(1 us)	Very high	Very high
Distributed Energy mgmt (DER, PEV, storage)	Medium	Low	Low		High	High
Video surveillance	High/medium	Medium	Low	(10 ms)	High	High
Corporate Data	Medium	Medium	Medium	No	Medium	Medium
Corporate voice	Low	Low	Low		High	Medium

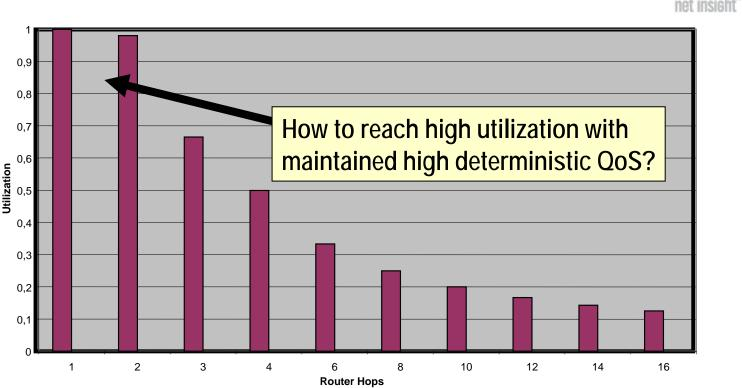


## SUMMARY OF QOS ASPECTS IN SMARTGRID



- A truly multi-service environment but with several high-demanding realtime services
- To fully rely on WAPACS, traffic requires bounded delays for stable control loops. Low max delay and lossless transport ensure this (lossless ensures no additional delay because of retransmission)
- Scalability of surveilance video aggregation from many different network points – normally a difficult task as the aggregation points incurs jitter and packet loss
- Reliable sub 1 us resolution time distribution for PMU and event synchronization
- Most of the services also requires high security/integrity and very high reliability

## Issue - Utilization in packet-switch networks



- Router networks have a trade-off between utilization and packet loss QoS. Complex traffic engineering.
- Networks for SmartGrid normally have many network points

Sources:

 Scalable QoS solution for SmartGrid IT infrastructure requires a different approach like the Nimbra MSR

> Bennett, et al, "Delay Jitter Bounds and Packet Scale Rate Guarantee for Expedited Forwarding", INFOCOM 2001. Charny and Le Boudec, "Delay Bounds in Network with Aggregate Scheduling", QoFIS 2000, Berlin, Germany. Willinger, et al, "Self-Similarity Through High-Variability: Statistical Analysis of Ethernet LAN Traffic at Source Level", IEEE/ACM Transactions on Networking, Vol. 5, No. 1, 1997



QoS in Nimbra Networks – Bringing experience from mission-critical TV/video networks

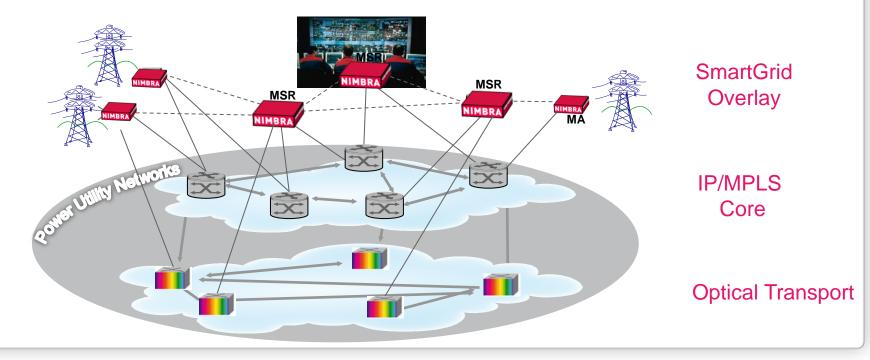
> "What is the difference between a network for mission critical TV and SmartGrid? Actually not that much"



# Network architecture for communication for the SmartGrid



- Guaranteed Real-time networking Lossless and low predictable delay
- Time distribution capabilities for PMU and sensor synchronization IRIG-B, 10MHz/PPS
- Secure, high integrity separated intrusion free communication
- Multi-service Handle all communication in one system



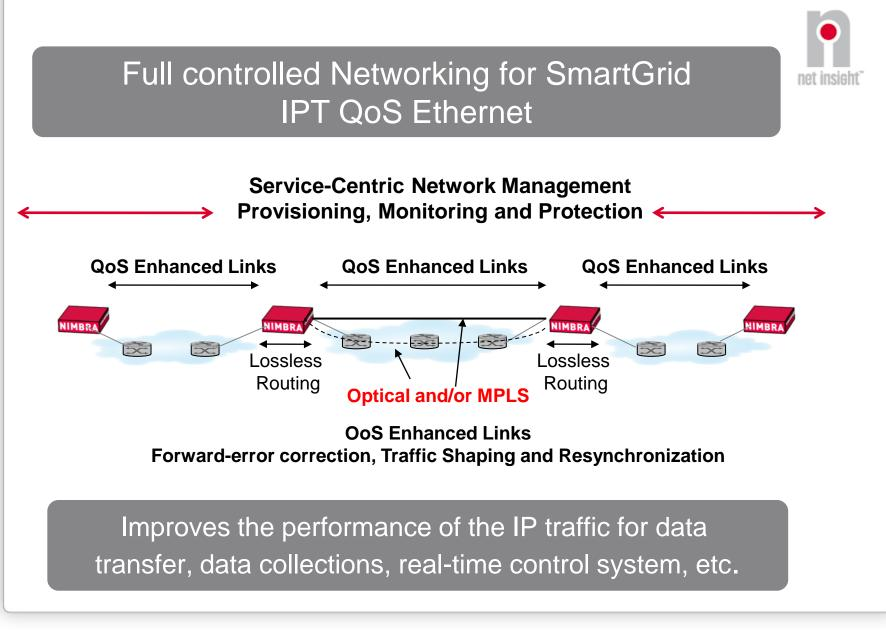
## Adding real-time and 100% integrity to IP networking



**Service Aware Nimbra Smart Grids** 

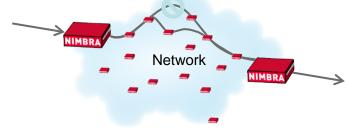


#### **Net Insight offers MSRs**



### Per service Restoration or Hitless switch over Offers extremely high reliability and flexible design

net insight"



**Restoration:** 

- In case of failure, the network will reestablish the service
- Re-establishment time depends on network topology and complexity
  - Typical values are between ~100 ms and ~1 s
  - Restoration is resource-aware to not create new congestion
- Use prioritized list of static routes or dynamic routing
  - Strict or loose source routes
  - or a combination thereof; for instance dynamic routing as last option

#### Hitless:

Packet based services

Network

- For L2 Ethernet transport
- Sequence counters on packages
- Configurable max latency (buffer depth)

#### Stateless protection mechanism

 Diminishes the notion of primary and secondary path

#### **Completely Hitless Switching**

 Frequency + phase + packet sequence remains intact